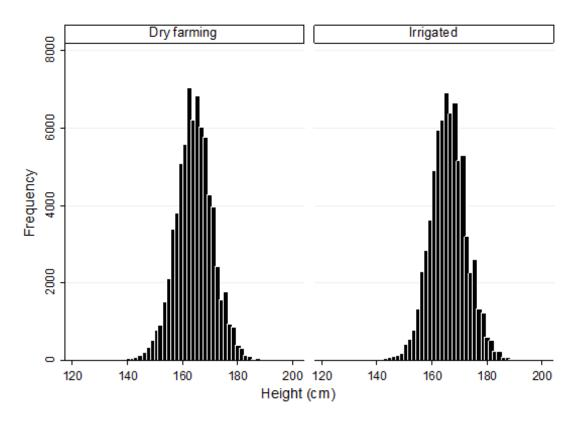
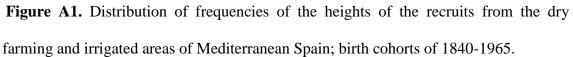
Appendix





Source: Conscription and call-up records from municipalities composing the anthropometric sample.

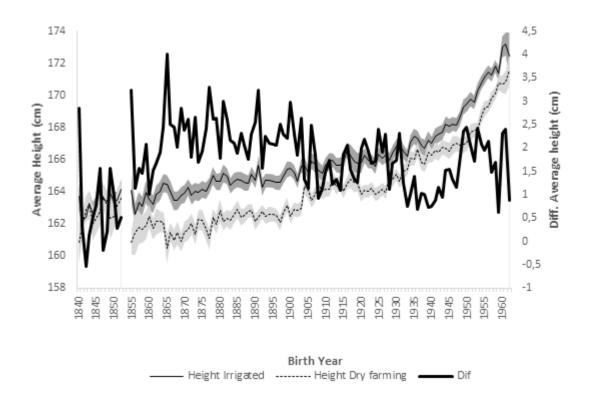


Figure A2. Average height by year with 95% confidence interval and differences in average height between the irrigated and dry farming areas of Mediterranean Spain; birth cohorts of 1840-1965.

Source: Conscription and call-up records from municipalities composing the anthropometric sample.