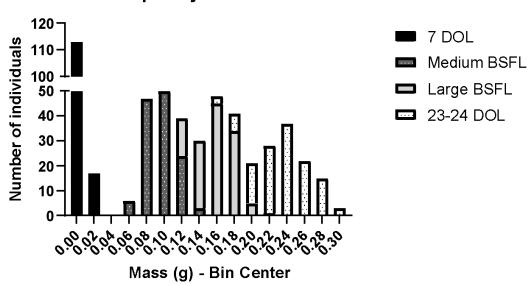
Frequency distribution

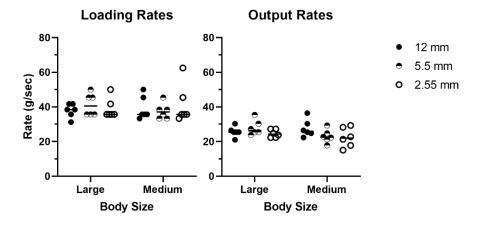


1

3

2 Figure S1. Mass ranges of the 7 DOL (day-old-larvae), medium, large, and 23-24 DOL black

- soldier fly larvae (BSFL) used in the razor cuts experiments to determine proportion of
- 4 instantaneous death.



5

6

Fig S2. Processing rate of black soldier fly larvae (BSFL) in grams per second using the

- 7 **grinding technique.** (left) estimated grams of large and medium larvae loaded per second into the
- 8 hopper of the grinder. Larvae were loaded at a rate of 39.41 \pm 6.53 g/s across all conditions. (right)

9 Estimated larval output rate for large-sized and medium-sized larvae. The larval output rate was

 25.22 ± 4.41 g/s across all conditions.

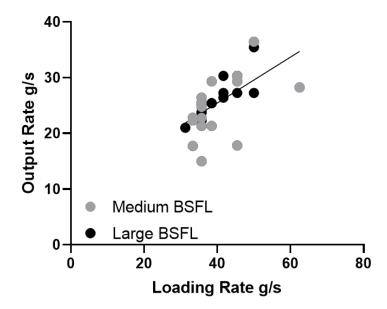


Figure S3. Relationship between black soldier fly larvae (BSFL) loading and output rates

(g/s). Larval output rates were always slower than loading rates (mixed-effect model: $X^2 = 11.16$, df = 1, p = 0.0008; Sidak's MCT: large: t = 18.02, df = 17, p < 0.0001; medium: t = 9.59, df = 17, p < 0.0001). Larval output rate = 0.41 [larval loading rate] + 9.02 (regression indicated by black line; F = 19.91, df = 34, p < 0.0001; $R^2 = 0.37$).

Table S1. Proportion of black soldier fly larvae that died instantly based on body size and

25 body segment cut.

SEGMENT	7 DAY-OLD-	MEDIUM	LARGE	23-24 DAY-
	LARVAE			OLD-LARVAE
CONTROL	0	0	0	0
S1	0	0	0	0
S2	0	0	0	0
S3	0.3	0	0	0
S4	0.2	0	0.1	0
S5	0.5	0.5	0.3	0
S6	0	0	0	0.1
S7	0	0.1	0	0
S8	0	0	0	0
S9	0	0	0	0
S10	0	0	0	0
S11	0	0	0	0
S12	0	0	0	0

26

Table S2. Proportion of black soldier fly larvae that died at 90 s based on body size and body

28 segment cut.

SEGMENT	7 DAY-OLD-	MEDIUM	LARGE	23-24 DAY-
	LARVAE			OLD-LARVAE
CONTROL	0	0	0	0
S1	0	0	0	0
S2	0.3	0	0.2	0
S3	0.7	0	0.2	0
S4	0.8	0.3	0.2	0
S5	0.5	0.7	0.3	0
S6	0	0.2	0.1	0.1
S7	0.3	0.2	0	0
S8	0	0	0	0
S9	0	0	0	0
S10	0	0	0	0
S11	0	0	0	0
S12	0	0	0	0